

This factsheet is as at 28 March 2024 unless otherwise specified.

# Xtrackers S&P 500 Equal Weight UCITS ETF 1C a sub fund of Xtrackers (IE) Plc

- Direct investment in US equities
- Equal weighted exposure to the largest 500 US stocks
- Smart Beta Methodology

## Reference Index key features

The S&P 500® Equal Weight Index aims to reflect the performance of the following

- The 500 Largest companies listed in the USA
- Covers approximately 80% of free-float market capitalisation
- Every stock is equally weighted, regardless of market capitalisation
- Reviewed on a quarterly basis

Additional information on the index, selection and weighting methodology is available at www.us.spindices.com

Fund information	
ISIN	IE00BLNMYC90
Share class currency	USD
Fund Currency	USD
Fund launch date	10 June 2014 (Launch date of merged sub-fund: 16 November 2011)
Domicile	Ireland
Portfolio Methodology	Direct Replication
Sub-Portfolio Manager	DWS Investments UK Ltd
Investment Manager	DWS Investment GmbH
Custodian	State Street Custodial Services (Ireland) Limited
All-in fee <sup>1</sup>	0.20% p.a.
Income treatment	Capitalising
NAV per Share	USD 91.47
Total Fund Assets	USD 6.41 Billion
Total Shares Outstanding	64.82 Million
Annual security lending return <sup>2</sup>	0.0013%

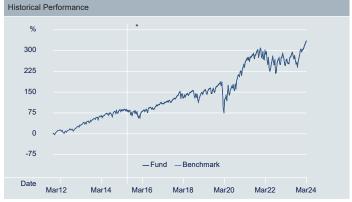
## **Key Risks**

- -The value of your investment may go down as well as up and past performance does not predict future returns. Investor capital may be at risk
- The value of an investment in shares will depend on a number of factors including, but not limited to, market and economic conditions, sector, geographical region
- The Fund is exposed to market movements in a single country or region which may be adversely affected by political or economic developments, government action or natural events that do not affect a fund investing in broader markets.
- The Fund follows a rules-based strategy which will deviate from the overall market or parent index. Your investment is likely to be less diversified and there is no guarantee that the index's 'rules-based' strategy will be achieved.

Listing and trading information						
Exchange	Bloomberg Ticker	Reuters RIC	Trading Currency			
Xetra	XDEW GY	XDEW.DE	EUR			
SIX Swiss Exchange	XDEW SW	XDEW.S	CHF			
London Stock Exchange	XDWE LN	XDWE.L	GBp			
London Stock Exchange	XDEW LN	XDEW.L	USD			
Italian Stock Exchange	XDEW IM	XDEW.MI	EUR			

Cumulative performance figures								
	1 Month	3 Months	6 Months	1 Year	3 Years	Annualised Volatility		
Share Class	4.41%	7.78%	20.41%	18.80%	24.60%	18.41%		
Index	4.40%	7.75%	20.35%	18.66%	24.39%	18.56%		
Tracking Difference	0.01%	0.03%	0.07%	0.14%	0.21%	-		
Tracking Error	0.04%	0.03%	0.03%	0.03%	0.19%	-		

Calendar year performance figures								
	2019	2020	2021	2022	2023	YTD		
Share Class	29.53%	12.17%	28.90%	-11.93%	13.32%	7.78%		
Index	29.47%	12.12%	28.98%	-11.95%	13.17%	7.75%		
Tracking Difference	0.07%	0.05%	-0.08%	0.02%	0.15%	0.03%		
Tracking Error	0.05%	0.08%	0.05%	0.03%	0.32%	0.03%		



Source: DWS, Index Provider

\*Restructuring event(s): On 26 June 2015 db x-trackers S&P 500® Equal Weight UCITS ETF merged into db x-trackers S&P 500® Equal Weight UCITS ETF (DR). Fund performance prior to 26 June 2015 relates to db x-trackers S&P 500® Equal Weight UCITS ETF. Tracking Error and Tracking Difference calculations are reset on the merger date.

Rolling performance figures											
	3/14 - 3/15	3/15 - 3/16	3/16 - 3/17	3/17 - 3/18	3/18 - 3/19	3/19 - 3/20	3/20 - 3/21	3/21 - 3/22	3/22 - 3/23	3/23 - 3/24	Since launch
Share Class	12.28%	-1.67%	16.80%	11.03%	6.53%	-18.01%	70.51%	12.55%	-6.81%	18.80%	12.59%
Index	-	-1.63%	16.76%	11.03%	6.57%	-18.09%	70.59%	12.54%	-6.85%	18.66%	-
Tracking Difference	-	-	0.03%	0.00%	-0.04%	0.08%	-0.08%	0.01%	0.04%	0.14%	-
Tracking Error	-	-	0.03%	0.03%	0.09%	0.05%	0.08%	0.03%	0.33%	0.03%	-

Past performance does not predict future returns.

Please see additional information / glossary.
Passed on annual revenue from securities lending divided by average fund AuM over the past year or since the fund started securities lending (fless than one year ago)



This factsheet is as at 28 March 2024 unless otherwise specified.

Top 10 ETF constituents		
Issuer	ISIN	Weight
MICRON TECHNOLOGY ORD	US5951121038	0.23%
FREEPORT-MCMORAN INC	US35671D8570	0.23%
FEDEX ORD	US31428X1063	0.23%
GENERAL MOTORS ORD	US37045V1008	0.22%
ARCHER DANIELS ORD	US0394831020	0.22%
MARATHON OIL ORD	US5658491064	0.22%
VALERO ENERGY ORD	US91913Y1001	0.22%
PAYPAL HOLDINGS ORD SHS WHEN ISSUED	US70450Y1038	0.22%
DELTA AIR LINES ORD	US2473617023	0.22%
3M	US88579Y1010	0.22%

ETF Fundamentals	
ETF PE Ratio (Forward)	17.93
ETF PE Ratio (Trailing)	21.06
Number of Securities in the Fund	506

Source: DWS, 28 March 2024

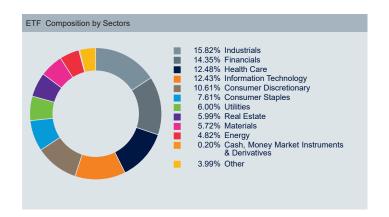
Index information	
Index Name	S&P 500® Equal Weight Index
Index Provider	S&P Dow Jones Indices LLC
Bloomberg Symbol	SPXEWNTR
Index Type	Total Return Net
Index Base Currency	USD
Number of Index constituents	503
Index Rebalance Frequency	Quarterly

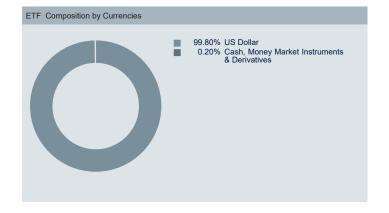
Source: Index Provider

## S&P 500 Equal Weight UCITS ETF

Source: DWS Figures may not always add up to 100.00% due to rounding







#### **Further information on Xtrackers**

DWS CH AG **Xtrackers** Prime Tower - Hardstrasse 201 CH-8021 Zürich

Hotline: +41 (44) 227 3747 Webseite: www.etf.dws.com/en-ch/ E-Mail: Xtrackers.Switzerland@dws.com

# **Additional Information**

A Glossary of Terms is available at Xtrackers.com.

ETF performance is shown on NAV basis, net of fees and index replication costs. Index performance is calculated on a total return basis. Volatility is calculated since launch of the share class.

#### Disclaimer

Disclaimer

The information included in this document is intended to be advertising of the aforementioned financial services / financial products, according to Art. 68 of the Financial Services Act (FinSA). This document has been prepared without consideration of the investment needs, objectives or financial circumstances of any investors. Before making an investment decision, investors need to consider, with or without the assistance of an investment adviser, whether the investments and strategies described or provided by DWS are appropriate in light of their particular investment needs, objectives and financial circumstances. Information in this document has been obtained or derived from sources believed to be reliable and current. However, accuracy or completeness of the sources cannot be guaranteed. DWS does not give tax or legal advice. Investors should seek advice from their own tax experts and lawyers, when considering investments and strategies suggested by DWS. Investments with 50 are not guaranteed. DWS are not guaranteed. Unless notified to the contrary in a particular case, investment instruments are not insured by the Federal Deposit Insurance Corporation ("FDIC") or any other governmental entity, and are not guaranteed by obligations of DWS or its affiliates.

Investments are subject to various risks, including market fluctuations, regulatory change, counterparty risk, possible delays in repayment and loss of income and principal invested. The value of investments are possible oven over short periods of time. This document is not directed to, or intended for distribution to or use by, any person or entity who is a citizen or resident of or located in any locality, state, country or other jurisdiction, including the United States, where such distribution, publication, availability or use would be contrary to law or regulation or which would subject DWS to any registration or licensing requirement within such jurisdiction not currently met within such jurisdiction. Persons into whose possession this

Any investment decision in relation to a fund should be based solely on the latest version of the prospectus, the audited annual and, if more recent, un-audited semi-annual reports and the Key Information Document (KID Any investment decision in relation to a fund should be abset solerly on the latest version of the prospectus, in the adulted annual and, in Indicated we demind in a finite recent, in relation to a fund should be a considered from the registered office of the Swiss Representative at DWS CH AG, Hardstrasses 201, CH-8005 Zurich or on https://ett.dws.com/en-ch/ in English and https://ett.dws.com/de-ch/ in German. In respect of the united office of the Polace of performance is the registered office of the Representative or at the registered office of the Representative at DWS CH AG, Hardstrasses 201, CH-8005 Zurich or on https://ett.dws.com/en-ch/ in English and https://ett.dws.com/de-ch/ in German. In respect of the united office of the Representative of the place of performance is the registered office of the Representative or at the re

#### **Index Disclaimer**

The Index is a product of S&P Dow Jones Indices LLC or its affiliates ("S&P DJI"). Standard & Poor's®, S&P® and Dow Jones® are registered trademarks of S&P DJI and have been licensed for use by the Fund. The Fund is not sponsored, endorsed, sold or promoted by S&P DJI. S&P DJI does not make any representation regarding the advisability of investing in the Fund nor do they have any liability for errors, omissions or interruptions in the Index.