

This factsheet is as at 28 March 2024 unless otherwise specified.

Xtrackers ShortDAX Daily Swap UCITS ETF 1C

a sub fund of Xtrackers

- Inverse Exposure to German Equities
- Short Exposure to the top 40 German blue chip stocks

Reference Index key features

The ShortDAX® Index aims to reflect the performance of the following market:

- 1x Short exposure to German blue chip companies listed in EUR on the FWB Frankfurt Stock Exchange
- 40 largest and most liquid companies
- Weighted by free-float adjusted market capitalisation
- Quarterly index review, largest component is capped at 15 %

Additional information on the index, selection and weighting methodology is available at www.dax-indices.com

Fund information	
ISIN	LU0292106241
Share class currency	EUR
Fund Currency	EUR
Fund launch date	05 June 2007
Domicile	Luxembourg
Portfolio Methodology	Substitute Basket + Swap
Sub-Portfolio Manager	DWS Investments UK Ltd
Investment Manager	DWS Investments UK Ltd
Custodian	State Street Bank International GmbH, Luxembourg Branch
All-in fee ¹	0.40% p.a.
Income treatment	Capitalising
Active swap counterparties	BNP Paribas
NAV per Share	EUR 11.68
Total Fund Assets	EUR 212.89 Million
Total Shares Outstanding	18.23 Million

¹ Please see additional information / glossary

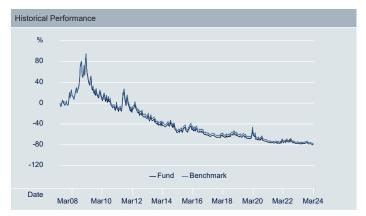
Key Risks

- -The value of your investment may go down as well as up and past performance does not predict future returns. Investor capital may be at risk up to a total loss.
- The value of an investment in shares will depend on a number of factors including, but not limited to, market and economic conditions, sector, geographical region
- The Fund is exposed to market movements in a single country or region which may be adversely affected by political or economic developments, government action or natural events that do not affect a fund investing in broader markets.
- The Fund will enter into a derivative with a counterparty. If the counterparty fails to make payments (for example, it becomes insolvent) this may result in your investment suffering a loss.
- The Index is constructed to track the performance of a negative (known as a short) position on the Underlying Index, meaning that the level of the Index should rise when the Underlying Index falls and fall when the Underlying Index rises. The Index is designed to do this on a daily basis only which should not be equated with seeking a short position for periods longer than a day. The performance of the Fund over periods longer than one day may not be inversely proportional or symmetrical with the returns of the Underlying Index.

Listing and trading information									
Exchange	Bloomberg Ticker	Reuters RIC	Trading Currency						
Xetra	XSDX GY	XSDX.DE	EUR						
SIX Swiss Exchange	XSDX SW	XSDX.S	CHF						
Stuttgart Stock Exchange	XSDX GS	XSDX.SG	EUR						
London Stock Exchange	XSDX LN	XSDX.L	GBp						
Italian Stock Exchange	XSDX IM	XSDX.MI	EUR						

Cumulative performance figures								
	1 Month	3 Months	6 Months	1 Year	3 Years	Annualised Volatility		
Share Class	-3.85%	-7.79%	-13.88%	-10.14%	-20.27%	21.89%		
Index	-3.87%	-7.84%	-13.97%	-10.31%	-20.39%	21.76%		
Tracking Difference	0.02%	0.05%	0.09%	0.17%	0.13%	-		
Tracking Error	0.04%	0.03%	0.03%	0.04%	0.03%	-		

Calendar year performance figures								
	2019	2020	2021	2022	2023	YTD		
Share Class	-22.76%	-14.50%	-16.46%	7.70%	-12.88%	-7.79%		
Index	-22.66%	-14.42%	-16.41%	7.72%	-13.01%	-7.84%		
Tracking Difference	-0.10%	-0.07%	-0.04%	-0.02%	0.13%	0.05%		
Tracking Error	0.02%	0.02%	0.03%	0.03%	0.04%	0.03%		



Source: DWS, Index Provider

Rolling performance figures											
	3/14 - 3/15	3/15 - 3/16	3/16 - 3/17	3/17 - 3/18	3/18 - 3/19	3/19 - 3/20	3/20 - 3/21	3/21 - 3/22	3/22 - 3/23	3/23 - 3/24	Since launch
Share Class	-23.14%	11.08%	-22.88%	-1.18%	1.44%	7.05%	-38.45%	-1.20%	-10.19%	-10.14%	-8.93%
Index	-22.55%	12.13%	-22.03%	-0.60%	1.66%	7.18%	-38.40%	-1.17%	-10.20%	-10.31%	-8.36%
Tracking Difference	-0.59%	-1.05%	-0.85%	-0.58%	-0.21%	-0.13%	-0.05%	-0.03%	0.00%	0.17%	-0.14%
Tracking Error	0.04%	0.05%	0.04%	0.02%	0.02%	0.02%	0.03%	0.03%	0.03%	0.04%	0.05%

Past performance does not predict future returns.

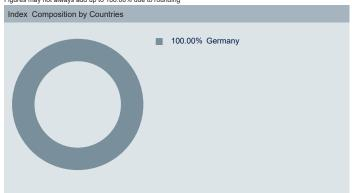


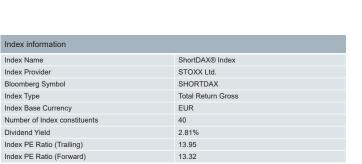
This factsheet is as at 28 March 2024 unless otherwise specified.

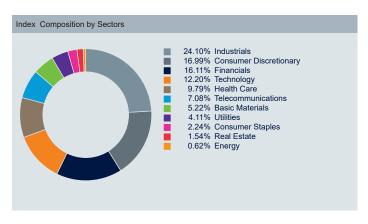
	op 10 index constituents								
	Issuer	ISIN	Weight						
	SAP SE ORD	DE0007164600	8.96%						
	SIEMENS ORD	DE0007236101	8.86%						
	AIRBUS SE	NL0000235190	7.26%						
	DEUTSCHE TELEKOM AG ORD	DE0005557508	7.08%						
	ALLIANZ	DE0008404005	6.20%						
	MERCEDES-BENZ GROUP N AG	DE0007100000	4.38%						
	SIEMENS HEALTHINEERS AG ORD	DE000SHL1006	3.94%						
	BMW AG	DE0005190003	3.83%						
	DEUTSCHE POST ORD	DE0005552004	3.64%						
	MUNICH RE ORD	DE0008430026	3.38%						

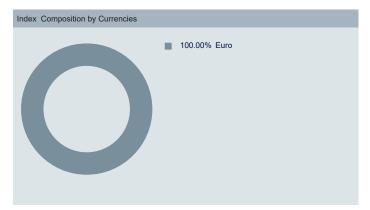
ShortDAX® Index

Source: Index provider as at 29 December 2023 Figures may not always add up to 100.00% due to rounding









Further information on Xtrackers

DWS CH AG **Xtrackers** Prime Tower - Hardstrasse 201 CH-8021 Zürich

Hotline: +41 (44) 227 3747 Webseite: www.etf.dws.com/en-ch/ E-Mail: Xtrackers.Switzerland@dws.com

Additional Information

A Glossary of Terms is available at Xtrackers.com.

ETF performance is shown on NAV basis, net of fees and index replication costs. Index performance is calculated on a total return basis. Volatility is calculated since launch of the share class.

Disclaimer

Disclaimer

The information included in this document is intended to be advertising of the aforementioned financial services / financial products, according to Art. 68 of the Financial Services Act (FinSA). This document has been prepared without consideration of the investment needs, objectives or financial circumstances of any investor. Before making an investment decision, investors need to consider, with or without the assistance of an investment adviser, whether the investments and strategies described or provided by DWS. Investor of the sources cannot be guaranteed, unless specified. Unless notified to the contrary in a particular case, investment instruments are not insured by the Federal Deposit Insurance Corporation ("FDIC") or any other governmental entity, and are not guaranteed, unless specified. Unless notified to the contrary in a particular case, investment instruments are not insured by the Federal Deposit Insurance Corporation ("FDIC") or any other governmental entity, and are not guaranteed, unless specified. Unless notified to the contrary in a particular case, investments are subject to various risks, including market fluctuations, regulatory change, counterparty risk, possible delays in repayment and loss of income and principal invested. The value of investments can fall as well as rise and you may not recover the amount originally invested at any point in time. Furthermore, substantial fluctuations of the value of the investment are possible even over short periods of time. This document is not directed to, or intended for or regulation or which would subject DWS to any registration or liceasing requirement within such jurisdiction, including the United States, where such distribution, publication, availability or use would be contrary to law or regulation or which would subject DWS to any registration or liceasing requirement within such jurisdiction not currently met within such jurisdiction. Persons into whose possession this document may come are required to inform themselves of, and

CH-12/0 Geneva. Any investment decision in relation to a fund should be based solely on the latest version of the prospectus, the audited annual and, if more recent, un-audited semi-annual reports and the Key Information Document (KID or Basisinformationsblatt ("BIB")), all of which are available in English upon request to DWS Investment S.A., 2, Boulevard Konrad Adenauer, L-1115 Luxembourg or on www.Xtrackers.com. Investors can also request these documents from the registered office of the Swiss Representative at DWS CH AG, Hardstrasses 201, CH-8005 24/etf.dws.com/en-ch/ in English and https://eft.dws.com/en-ch/ in English and https://eft.dws.com/en-c

ShortDAX® Index is a registered trademark of Deutsche Börse AG. This financial instrument is neither sponsored nor promoted, distributed or in any other manner supported by Deutsche Börse AG (the "Licensor"). Neither the publication of the Index by the Licensor nor the granting of a license regarding the Index as well as the Index Trademark for the utilization in connection with the financial instrument or other securities or financial products, which derived from the Index, represents a recommendation by the Licensor for a capital investment or contains in any manner a warranty or opinion by the Licensor with respect to the attractiveness on an investment in this product.