DWS Xtrackers

This factsheet is as at 28 March 2024 unless otherwise specified.

Xtrackers MSCI Mexico UCITS ETF 1C

a sub fund of Atrac

- Direct investment in Mexican equities

- Provides diversified exposure to large and mid-cap Mexican equities, with 85% market representation

Reference Index key features

The MSCI Mexico TRN Index aims to reflect the performance of the following market:

- Large and mid-cap companies listed in Mexico

- Covers approximately 85% of free-float market capitalisation
- Weighted by free-float adjusted market capitalisation
- Reviewed on a quarterly basis

Additional information on the index, selection and weighting methodology is available at www.msci.com

Fund information	
ISIN	LU0476289466
Share class currency	USD
Fund Currency	USD
Fund launch date	26 March 2010
Domicile	Luxembourg
Portfolio Methodology	Direct Replication
Sub-Portfolio Manager	DWS Investments UK Ltd
Investment Manager	DWS Investment GmbH
Custodian	State Street Bank International GmbH, Luxembourg Branch
All-in fee1	0.65% p.a.
Income treatment	Capitalising
NAV per Share	USD 7.30
Total Fund Assets	USD 267.69 Million
Total Shares Outstanding	36.66 Million
Please see additional information / glossary	

Listing and trading information						
Exchange	Bloomberg Ticker	Reuters RIC	Trading Currency			
Xetra	D5BI GY	D5BI.DE	EUR			
SIX Swiss Exchange	XMEX SW	XMEX.S	CHF			
London Stock Exchange	XMEX LN	XMEX.L	GBp			
London Stock Exchange	XMES LN	XMES.L	USD			
Italian Stock Exchange	XMEX IM	XMEX.MI	EUR			

Cumulative performance figures

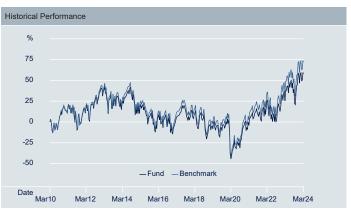
	1 Month	3 Months	6 Months	1 Year	3 Years	Annualised Volatility
Share Class	5.34%	0.35%	18.84%	17.03%	60.49%	22.97%
Index	5.39%	0.50%	19.19%	17.69%	63.18%	22.37%
Tracking Difference	-0.05%	-0.15%	-0.36%	-0.67%	-2.69%	-
Tracking Error	0.03%	0.03%	0.04%	0.05%	0.07%	-

Calendar year performance figures

	2019	2020	2021	2022	2023	YTD	
Share Class	10.98%	-2.34%	21.92%	-2.59%	40.12%	0.35%	
Index	11.49%	-1.85%	22.53%	-2.02%	40.92%	0.50%	
Tracking Difference	-0.51%	-0.49%	-0.61%	-0.57%	-0.80%	-0.15%	
Tracking Error	0.08%	0.72%	0.07%	0.10%	0.05%	0.03%	



- —The value of your investment may go down as well as up and past performance does not predict future returns. Investor capital may be at risk up to a total loss.
- The Fund is exposed to less economically developed economies (known as emerging markets) which involve greater risks than well developed economies.
 Political unrest and economic downturn may be more likely and will affect the value of your investment.
- The value of an investment in shares will depend on a number of factors including, but not limited to, market and economic conditions, sector, geographical region and political events.
- The Fund may have exposure to a small number of investments or have exposure to a few countries, industries, sectors of the economy or issuers. This can make the share price of the Fund fluctuate significantly.
- The Fund is exposed to market movements in a single country or region which may be adversely affected by political or economic developments, government action or natural events that do not affect a fund investing in broader markets.



Source: DWS, Index Provider

Tracking Error and Tracking Difference calculations were reset on 24 February 2014 as a consequence to a change in replication methodology (Switch from Synthetic to Direct replication).

Rolling performance	ce figures
---------------------	------------

	3/14 - 3/15	3/15 - 3/16	3/16 - 3/17	3/17 - 3/18	3/18 - 3/19	3/19 - 3/20	3/20 - 3/21	3/21 - 3/22	3/22 - 3/23	3/23 - 3/24	Since Iaunch
Share Class	-7.01%	-5.74%	-3.30%	0.37%	-12.10%	-32.17%	57.64%	27.08%	7.92%	17.03%	3.52%
Index	-6.45%	-5.30%	-2.84%	0.86%	-11.68%	-31.88%	58.46%	27.73%	8.55%	17.69%	4.16%
Tracking Difference	-0.56%	-0.44%	-0.46%	-0.48%	-0.42%	-0.29%	-0.82%	-0.64%	-0.64%	-0.67%	-
Tracking Error	0.06%	0.11%	0.07%	0.06%	0.06%	0.72%	0.10%	0.07%	0.10%	0.05%	-

Past performance does not predict future returns.

THINK ETF. THINK X.

At a Glance

NWS Xtrackers

This factsheet is as at 28 March 2024 unless otherwise specified.

Top 10 ETF constituents						
Issuer		ISIN	Weight			
GRUPO FINANCE BANORTE ORD		MXP370711014	14.15%			
FOMENTO ECONOMICO MEXICANO ORD		MXP320321310	12.96%			
WALMEX V ORD		MX01WA000038	10.85%			
GRUPO MEXICO CL B ORD		MXP370841019	9.45%			
AMERICA MOVIL SAB DE CV SERIES B ORD		MX01AM050019	9.02%			
CEMEX ORD		MXP225611567	6.86%			
GRUPO AEROPUERTO DEL PACIF CL B ORD		MX01GA000004	3.23%			
GRUPO BIMBO CL A ORD		MXP495211262	3.21%			
GRUPO AEROPORTUARIO DEL SUREST B O	RD	MXP001661018	2.92%			
GRUPO FINANCIERO INBURSA SR O ORD		MXP370641013	2.90%			
ETF Fundamentals						
ETF PE Ratio (Forward)	13.54					

ETF Fundamentals	
ETF PE Ratio (Forward)	13.54
ETF PE Ratio (Trailing)	13.54
Number of Securities in the Fund	26

Source: DWS, 28 March 2024

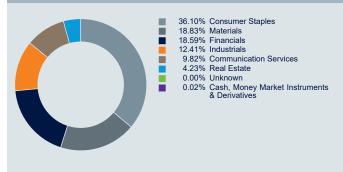
MSCI	Mexico	UCITS	FTF
10001	MEXICO	00110	L

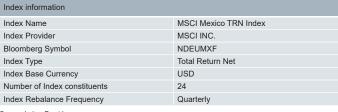
Source: DWS Figures may not always add up to 100.00% due to rounding

ETF Composition by Countries

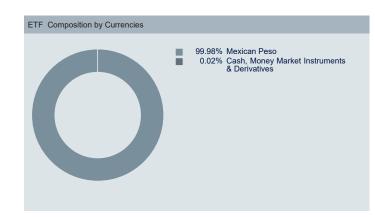


ETF Composition by Sectors





Source: Index Provider



Further information on Xtrackers

DWS CH AG Xtrackers Prime Tower - Hardstrasse 201 CH-8021 Zürich

Hotline: +41 (44) 227 3747 Webseite: www.etf.dws.com/en-ch/ E-Mail: Xtrackers.Switzerland@dws.com

Additional Information

A Glossary of Terms is available at Xtrackers.com.

ETF performance is shown on NAV basis, net of fees and index replication costs. Index performance is calculated on a total return basis. Volatility is calculated since launch of the share class.

Disclaimer

Disclaimer
The information included in this document is intended to be advertising of the aforementioned financial services / financial products, according to Art. 68 of the Financial Services Act (FinSA). This document has been prepared
without consideration of the investment aeds services of any investor. Before making an investment decision, investors need to consider, with or without the assistance of an investment adviser,
whether the investments and strategies described or provided by DWS are appropriate in light of their particular investment needs, objectives and financial circumstances. Information in this document has been obtained or derived
from sources believed to be reliable and current. However, accuracy or completeness of the sources cannot be guaranteed. DWS does not give tax or legal advice. Investors should seek advice from their own tax experts and
lawyers, when considering investments and strategies suggested by DWS. Investments with DWS are not guaranteed. JUBS are not guaranteed. JUBS does not give tax or legal advice. Investors should seek advice from their own tax experts and
yers of yers and you may not recover the amount originally invested at any point in time. Furthermore, substantial fluctuations of the value of the investment are possible even over short periods of time. This document is not directed to,
or intended for distribution to or use by, any person or entity who is a citizen or resident of or located in any locality, state, country or other jurisdiction, including the United States, where such distribution, publication, availability or
use would be contrary to law or regulation or which would subject DWS to any registration or licensing requirement within such Jurisdiction. Persons into whose possession this document
may come are required to inform themselves of, and to observe, such restrictions. The present information may not be reproduced or circulated without our written authorisation.
Xtrackers is an undertaking for collective investment is notsfrateable such and y

Any investment decision in relation to a fund should be based solely on the latest version of the prospectus, the audited annual and, if more recent, un-audited semi-annual reports and the Key Information Document (KID Any investment decision in relation to a fund should be based solery on the fates version of the prospects, the addited and and, if more recent, unreadited semi-anitidat reports and the Rey information bounder (ND) or Basisification of the prospects, the addited and and, if more recent, unreadited semi-anitidat reports and the Rey information bounder (ND) or Basisification or Basis and B

Index Disclaimer

The funds or securities referred to herein are not sponsored, endorsed, or promoted by MSCI, and MSCI bears no liability with respect to any such funds or securities or any index on which such funds or securities are based. The Prospectus of Xtrackers MSCI Mexico UCITS ETF contains a more detailed description of the limited relationship MSCI has with Xtrackers and any related funds.

THINK ETF. THINK X.