

This factsheet is as at 28 March 2024 unless otherwise specified.

Xtrackers MSCI EMU UCITS ETF 3C - CHF Hedged

a sub fund of Xtrackers

- Direct investment in EMU Equities
- Provides diversified exposure to large and mid-cap equities from developed countries in the EMU, with 85% market representation

Reference Index key features

The MSCI EMU Index aims to reflect the performance of the following market:

- Large and mid-cap companies from developed EMU markets
- Covers approximately 85% of free-float market capitalisation
- Weighted by free-float adjusted market capitalisation
- Reviewed on a quarterly basis

Additional information on the index, selection and weighting methodology is available at www.msci.com

Fund information	
ISIN	LU1215828218
Share class currency	CHF
Fund Currency	EUR
Fund launch date	28 November 2012
Share class launch date	30 June 2015
Domicile	Luxembourg
Portfolio Methodology	Direct Replication
Sub-Portfolio Manager	DWS Investments UK Ltd
Investment Manager	DWS Investment GmbH
Custodian	State Street Bank International GmbH, Luxembourg Branch
All-in fee ¹	0.17% p.a.
Income treatment	Capitalising
Currency Hedging	Yes
NAV per Share	CHF 21.92
Total Fund Assets	CHF 1.72 Billion
Total Shares Outstanding	1.46 Million
Annual security lending return ²	0.0096%

Please see additional information / glossary.
Based on annual revenue from securities lending divided by average fund AuM over the past year or since the fund started securities lending (files than one year ago)

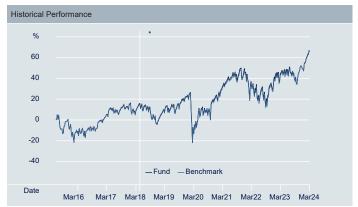
Listing and trading information							
Exchange	Bloomberg Ticker	Reuters RIC	Trading Currency				
SIX Swiss Exchange	XDUE SW	XDUE.S	CHF				

Cumulative performance figures							
	1 Month	3 Months	6 Months	1 Year	3 Years	Annualised Volatility	
Hedged Share Class	4.33%	9.78%	17.67%	14.66%	26.47%	18.35%	
Unhedged Share Class	4.47%	10.30%	18.88%	17.19%	30.08%	18.05%	
Index	4.45%	10.25%	18.80%	16.70%	28.51%	18.02%	
Tracking Difference	0.03%	0.05%	0.08%	0.49%	1.57%	-	
Tracking Error	0.05%	0.04%	0.05%	0.09%	0.11%	-	

Calendar year performance figures							
	2019	2020	2021	2022	2023	YTD	
Hedged Share Class	26.13%	-0.59%	22.23%	-12.21%	16.91%	9.78%	
Unhedged Share Class	26.72%	-0.84%	22.62%	-12.11%	19.26%	10.30%	
Index	26.17%	-1.02%	22.16%	-12.47%	18.78%	10.25%	
Tracking Difference	0.55%	0.17%	0.46%	0.36%	0.48%	0.05%	
Tracking Error	0.09%	0.33%	0.13%	0.10%	0.09%	0.04%	

Key Risks

- -The value of your investment may go down as well as up and past performance does not predict future returns. Investor capital may be at risk up to a total loss.
- The value of an investment in shares will depend on a number of factors including, but not limited to, market and economic conditions, sector, geographical region and political events.
- The Fund is exposed to market movements in a single country or region which may be adversely affected by political or economic developments, government action or natural events that do not affect a fund investing in broader markets.
- The Fund will use financial contracts (known as derivatives) to try to reduce the effect of currency fluctuations between the currency of its assets and the currency of the shares. This may not be effective and may prevent the Fund from benefitting from an increase in value of (or expose a Fund to the decrease in value of) a particular currency.



Source: DWS Index Provider

*Restructuring event(s): 17 May 2018 to date Index: MSCI EMU Index | Performance shown: ETF NAV (CHF) vs index (EUR). While the new benchmark is unhedged, the investment objective of the share class is unchanged and it continues to hedge currency risk. The performance of a currency hedged share class may differ significantly from the performance of the index which is unhedged.

30 June 2015 to 17 May 2018 Index: MSCI EMU monthly CHF Hedged Index | Performance shown: ETF NAV (CHF) vs index (CHF).

The Index performance, Tracking Error and Tracking Difference calculations are based on the unhedged index and the unhedged share class of the same sub fund. Xtrackers MSCI EMU UCITS ETF, 1D for all periods.

Rolling performance figures											
	3/14 - 3/15	3/15 - 3/16	3/16 - 3/17	3/17 - 3/18	3/18 - 3/19	3/19 - 3/20	3/20 - 3/21	3/21 - 3/22	3/22 - 3/23	3/23 - 3/24	Since launch
Hedged Share Class	-	-	19.58%	1.92%	0.56%	-15.81%	44.25%	2.06%	8.08%	14.66%	6.20%
Unhedged Share Class	21.86%	-13.31%	20.31%	2.40%	0.96%	-15.65%	44.20%	2.21%	8.59%	17.19%	9.11%
Index	-	-	19.78%	2.07%	0.53%	-16.02%	43.96%	1.83%	8.14%	16.70%	6.50%
Tracking Difference	-	-	0.53%	0.33%	0.43%	0.37%	0.24%	0.39%	0.45%	0.49%	0.61%
Tracking Error	-	-	0.10%	0.08%	0.10%	0.09%	0.33%	0.13%	0.10%	0.09%	0.15%

Past performance does not predict future returns.



This factsheet is as at 28 March 2024 unless otherwise specified

Top 10 ETF constituents					
Issuer	ISIN	Weight			
ASML HOLDING ORD	NL0010273215	6.76%			
LVMH MOET HENNESSY LOUIS VUITT	FR0000121014	4.33%			
SAP SE ORD	DE0007164600	3.54%			
TOTALENERGIES SE ORD	FR0000120271	2.59%			
SIEMENS ORD	DE0007236101	2.53%			
SCHNEIDER ELECTRIC SE	FR0000121972	2.14%			
ALLIANZ	DE0008404005	2.05%			
L OREAL S.A.	FR0000120321	1.98%			
SANOFI SA ORD	FR0000120578	1.95%			
AIRBUS SE	NL0000235190	1.90%			
ETF Fundamentals					

ETF PE Ratio (Forward)	12.46
ETF PE Ratio (Trailing)	14.06
Number of Securities in the Fund	238

Source: DWS, 28 March 2024

Index information	
Index Name	MSCI EMU Index
Index Provider	MSCI INC.
Bloomberg Symbol	MSDEEMUN
Index Type	Total Return Net
Index Base Currency	EUR
Number of Index constituents	224
Index Rebalance Frequency	Quarterly

Source: Index Provider

Additional share classes available								
Share Class	Income	AuM						
1D	LU0846194776	-	Distribution	EUR 1.47 bn				
1C - USD Hedged	LU1127514245	USD	Capitalising	EUR 243.59 mn				

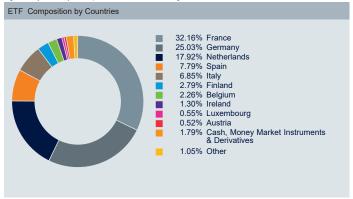
Further information on Xtrackers

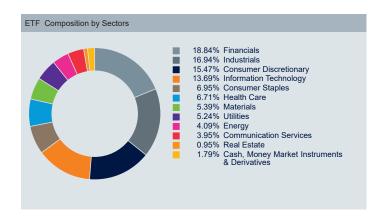
DWS CH AG **Xtrackers** Prime Tower - Hardstrasse 201 CH-8021 Zürich

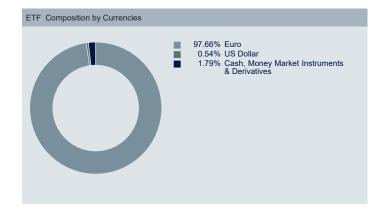
Hotline: +41 (44) 227 3747 Webseite: www.etf.dws.com/en-ch/ E-Mail: Xtrackers.Switzerland@dws.com

MSCI EMU UCITS ETF

Source: DWS Figures may not always add up to 100.00% due to rounding







Additional Information

A Glossary of Terms is available at Xtrackers.com.

ETF performance is shown on NAV basis, net of fees and index replication costs. Index performance is calculated on a total return basis. The performance of currency hedged share classes may differ significantly from the performance of the index which is unhedged. Unhedged share class fees may vary from the hedged share class. On restructuring event dates, index values are re-based to match the index level of the previous index. Volatility is calculated since launch of the share class.

Disclaimer

The information included in this document is intended to be advertising of the aforementioned financial services / financial products, according to Art. 68 of the Financial Services Act (FinSA). This document has been prepared without consideration of the investment needs, objectives or financial circumstances of any investor. Before making an investment decision, investors need to consider, with or without the assistance of an investment adviser; whether the investments and strategies described or provided by DWS are appropriate in light of their particular investment needs, objectives and financial circumstances. Information in this document has been obtained or derived from sources believed to be reliable and current. However, accuracy or completeness of the sources cannot be guaranteed. DWS does not give tax or legal advice. Investors should seek advice from their own tax experts and lawyers, when considering investments and strategies suggested by DWS. Investments with DWS are not guaranteed, unless specified. Unless notified to the contrary in a particular case, investment instruments are not insured by the Federal Deposit Insurance Corporation ("FDIC") or any other governmental entity, and are not guaranteed unless specified. Unless notified to the contrary in a particular case, investment instruments are not insured by the Federal Deposit Insurance Corporation ("FDIC") or any other governmental entity, and are not guaranteed unless specified. Unless specified unless specified unless specified. Unless specified to the contrary in a particular case, investment serve in surface and provided by obligations of DWS or its affiliates.

Investments are subject to various risks, including market fluctuations, regulatory change, counterparty risk, possible delays in repayment and loss of income and principal invested. The value of investments are advised to various risks, including market fluctuations are required to inform the investment or unjourned for unjourned from their own tax such distribution

Act on Collective Investment Schemes of June 23, 2006 ("CISA") The SWISS Representative Toll this CIS is DATE CH1201 Geneva.

Any investment decision in relation to a fund should be based solely on the latest version of the prospectus, the audited annual and, if more recent, un-audited semi-annual reports and the Key Information Document (KID or Basisinformationsbiatt ("BIB")), all of which are available in English upon request to DWS Investment S.A., 2, Boulevard Konrad Adenauer, L-1115 Luxembourg or on www.Xtrackers.com. Investors can also request these documents from the registered office of the Swiss Representative at DWS CH AG, Hardstrasses 201, CH-8005 24, Boulevard Konrad Adenauer, L-1115 Luxembourg or on www.Xtrackers.com. Investors can also request these documents from the registered office of the Representative Towns or on www.Xtrackers.com. Investors can also request these documents from the registered office of the Representative Towns or on www.Xtrackers.com. Investors can also request these documents from the registered office of the Representative Towns. The place of performance is the registered office of the Representative or at the registered office or domicile of the investor. A summary of investor rights is available at www.etf.dws.com under "About Us – How to Complain?". Past performance is no guarantee of future results; nothing contained herein shall constitute any representation or warranty as to future performance.

© DWS CH AG 2024. Authorised and regulated by the Swiss Financial Market Supervisory Authority.

The funds or securities referred to herein are not sponsored, endorsed, or promoted by MSCI, and MSCI bears no liability with respect to any such funds or securities or any index on which such funds or securities are based. The Prospectus of Xtrackers MSCI EMU UCITS ETF contains a more detailed description of the limited relationship MSCI has with Xtrackers and any related funds.