WS Xtrackers

This factsheet is as at 28 March 2024 unless otherwise specified.

Xtrackers Stoxx Global Select Dividend 100 Swap UCITS ETF 1D a sub fund of Xtrackers

At a Glance

- Provides diversified exposure to global equities
- Provides diversified exposure to 100 equities from global developed market s with
- historically high dividend payments
- Smart Beta Methodology

performance of the following market:

at www.stoxx.com

Fund information	
ISIN	LU0292096186
Share class currency	EUR
Fund Currency	EUR
Fund launch date	01 June 2007
Domicile	Luxembourg
Portfolio Methodology	Substitute Basket + Swap
Sub-Portfolio Manager	DWS Investments UK Ltd
Investment Manager	DWS Investments UK Ltd
Custodian	State Street Bank International GmbH, Luxembourg Branch
All-in fee1	0.50% p.a.
Income treatment	Distribution
Active swap counterparties	J.P. Morgan Securities plc
NAV per Share	EUR 27.36
Total Fund Assets	EUR 594.05 Million
Total Shares Outstanding	21.71 Million
Please see additional information / glossary.	

Listing and trading information							
Exchange	Bloomberg Ticker	Reuters RIC	Trading Currency				
Xetra	XGSD GY	XGSD.DE	EUR				
SIX Swiss Exchange	XGSD SW	XGSD.S	CHF				
Stuttgart Stock Exchange	XGSD GS	XGSD.SG	EUR				
London Stock Exchange	XGSD LN	XGSD.L	GBp				
London Stock Exchange	XGDD LN	XGDD.L	USD				
Italian Stock Exchange	XGSD IM	XGSD.MI	EUR				

Cumulative performance figures

	1 Month	3 Months	6 Months	1 Year	3 Years	Annualised Volatility
Share Class	4.05%	3.00%	9.90%	9.60%	15.21%	15.74%
Index	4.02%	2.95%	9.86%	9.53%	14.70%	15.48%
Tracking Difference	0.02%	0.05%	0.04%	0.06%	0.51%	-
Tracking Error	0.04%	0.04%	0.05%	0.05%	0.36%	-

Calendar year performance figures

	2019	2020	2021	2022	2023	YTD
Share Class	23.16%	-8.55%	22.60%	-1.39%	5.21%	3.00%
Index	23.31%	-8.40%	22.80%	-1.90%	5.21%	2.95%
Tracking Difference	-0.15%	-0.15%	-0.19%	0.51%	0.00%	0.05%
Tracking Error	0.07%	0.11%	0.07%	0.63%	0.05%	0.04%

Rolling performance figures

	3/14 - 3/15	3/15 - 3/16	3/16 - 3/17	3/17 - 3/18	3/18 - 3/19	3/19 - 3/20	3/20 - 3/21	3/21 - 3/22	3/22 - 3/23	3/23 - 3/24	Since Iaunch
Share Class	29.04%	-7.12%	17.77%	-5.79%	10.75%	-20.79%	43.30%	11.61%	-5.80%	9.60%	3.83%
Index	29.42%	-6.83%	18.04%	-5.80%	11.08%	-20.70%	43.56%	11.76%	-6.30%	9.53%	3.84%
Tracking Difference	-0.38%	-0.29%	-0.27%	0.00%	-0.33%	-0.10%	-0.26%	-0.16%	0.50%	0.06%	-0.02%
Tracking Error	0.03%	0.03%	0.25%	0.04%	0.12%	0.07%	0.12%	0.06%	0.62%	0.05%	0.87%

Past performance does not predict future returns.

Reference Index key features

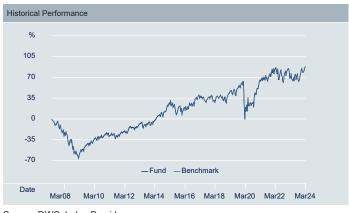
The STOXX® Global Select Dividend 100 Return Index aims to reflect the

- Companies from global developed market s with high dividend yields
- The 100 highest dividend paying stocks from the Stoxx Global indices
- Weighted by annual net dividend yield
- Annual index review, largest component is capped at 10%

Additional information on the index, selection and weighting methodology is available

Key Risks

- -The value of your investment may go down as well as up and past performance does not predict future returns. Investor capital may be at risk up to a total loss.
- The value of an investment in shares will depend on a number of factors including, but not limited to, market and economic conditions, sector, geographical region and political events.
- The Fund will enter into a derivative with a counterparty. If the counterparty fails to make payments (for example, it becomes insolvent) this may result in your investment suffering a loss.
- The Fund follows a rules-based strategy which will deviate from the overall market or parent index. Your investment is likely to be less diversified and there is no guarantee that the index's 'rules-based' strategy will be achieved.



Source: DWS Index Provider

NWS Xtrackers

This factsheet is as at 28 March 2024 unless otherwise specified.

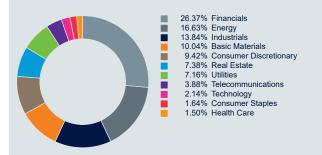
Top 10 index constituents					
Issuer	ISIN	Weight			
SITC INTERNATIONAL HOLDINGS LTD	KYG8187G1055	3.41%			
MITSUI OSK LINES LTD	JP3362700001	2.82%			
YANCOAL AUSTRALIA LTD	AU000000YAL0	2.63%			
PACIFIC BASIN SHIPPING LTD	BMG684371393	2.52%			
FORTESCUE METALS GROUP LTD	AU00000FMG4	2.32%			
WOODSIDE ENERGY GROUP ORD	AU0000224040	2.06%			
NEW HOPE CORPORATION LTD	AU000000NHC7	2.00%			
JB HI-FI LTD	AU000000JBH7	1.96%			
TAYLOR WIMPEY PLC	GB0008782301	1.79%			
HARVEY NORMAN HOLDINGS LTD	AU000000HVN7	1.66%			

STOXX® Global Select Dividend 100 Return Index Source: Index provider as at 29 December 2023 Figures may not always add up to 100.00% due to rounding

Index Composition by Countries



Index Composition by Sectors



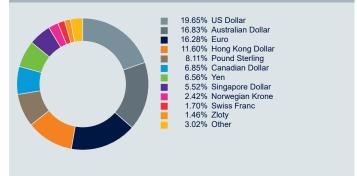
STOXX® Global Select Dividend 100 Return Index
STOXX Ltd.
SDGR
Total Return Net
EUR
100
6.52%
8.80
9.49
Quarterly

Hotline: +41 (44) 227 3747

Webseite: www.etf.dws.com/en-ch/

E-Mail: Xtrackers.Switzerland@dws.com

Index Composition by Currencies



Further information on Xtrackers

DWS CH AG **Xtrackers** Prime Tower - Hardstrasse 201 CH-8021 Zürich

Additional Information

A Glossary of Terms is available at Xtrackers.com.

ETF performance is shown on NAV basis, net of fees and index replication costs. ETF performance includes reinvested dividends. Index performance is calculated on a total return basis. Volatility is calculated since launch of the share class.

Disclaimer

Disclaimer The information included in this document is intended to be advertising of the aforementioned financial services / financial products, according to Art. 68 of the Financial Services Act (FinSA). This document has been prepared without consideration of the investment needs, objectives or financial circumstances of any investor. Before making an investment decision, investors need to consider, with or without the assistance of an investment adviser, whether the investments and strategies described or provided by DWS are appropriate in light of their particular investment needs, objectives and financial circumstances. Information in this document has been prepared without believed to be reliable and current. However, accuracy or completeness of the sources cannot be guaranteed. DWS does not give tax or legal advice. Investors should seek advice from their own tax experts and lawyers, when considering investments and strategies suggested by DWS. Investments with DWS are not guaranteed, pulses specified. Unless notified to the contrary in a particular case, investment instruments are not insured by the Federal Deposit Invarance Corporation ("FDIC") or any other governmental entity, and are not guaranteed, pulses specified. Unless notified to the contrary in a particular case, investment instruments are not insured by the Federal Deposit Invarance Corporation or "EDIC") or any other governmental entity, and are not guaranteed involutions, fouldaroy change, counterparty tisk, possible delays in repayment and loss of income and principal invested. The value of investments can fall as well as rise and you may not recover the amount originally invested at any point in time. Furthermore, substantial fluctuations of the value of the investment are possible even over short periods of time. This document may come are required to inform thermelves of, and to observe, such restrictions. The present information may note be reprodued or circulated without our written autorisatin. Attackers is an undertaking

CH-12UI Geneva. Any investment decision in relation to a fund should be based solely on the latest version of the prospectus, the audited annual and, if more recent, un-audited semi-annual reports and the Key Information Document (KID or Basisinformationsblatt ("BIB")), all of which are available in English upon request to DWS Investment S.A., 2, Boulevard Konrad Adenauer, L-1115 Luxembourg or on www.Xtrackers.com. Investors can also request these documents from the registered office of the Swiss Representative at DWS CH AG, Hardstrasse 201, CH-8006 Zurich or on https://eff.dws.com/de-ch/ in German. In respect of the units offered in Switzerland, the place of performance is the registered office of the Representative. The place of jurisdiction shall be at the registered office of a dimension or warranty as to future performance is no guarantee of future results; nothing contained herein shall constitute any representation or warranty as to future performance. © DWS CH AG 2024. Authorised and regulated by the Swiss Financial Market Supervisory Authority.

Index Disclaimer

STOXX® Global Select Dividend 100 Return Index is a registered trademark of Deutsche Börse AG. This financial instrument is neither sponsored nor promoted, distributed or in any other manner supported by Deutsche Börse AG (the "Licensor"). Neither the publication of the Index by the Licensor nor the granting of a license regarding the Index as well as the Index Trademark for the utilization in connection with the financial instrument or other securities or financial products, which derived from the Index, represents a recommendation by the Licensor for a capital investment or contains in any manner a warranty or opinion by the Licensor with respect to the attractiveness on an investment in this product.

THINK ETF. THINK X.