WS

This factsheet is as at 28 March 2024 unless otherwise specified.

Xtrackers Euro Stoxx Quality Dividend UCITS ETF 1D a sub fund of Xtrackers

At a Glance

- Direct investment in Eurozone Equities
- Provides diversified exposure to the 50 high quality blue chip stocks with high dividend payments and low volatility, in relation to their Eurozone home market
- Smart Beta Methodology

Fund information ISIN LU0292095535 Share class currency EUR Fund Currency EUR Fund launch date 01 June 2007 Domicile Luxembourg Portfolio Methodology Direct Replication Sub-Portfolio Manager DWS Investments UK Ltd Investment Manager DWS Investment GmbH State Street Bank International GmbH, Luxembourg Custodian Branch All-in fee1 0.30% p.a. Distribution Income treatment NAV per Share EUR 22.42 Total Fund Assets EUR 258.06 Million Total Shares Outstanding 11.51 Million Annual security lending return² 0.0406%

Please see additional information / glossary.
² Based on annual revenue from securities lending divided by average fund AuM over the past year or since the fund started securities lending (if less than one year ago)

Listing and trading information					
Exchange	Bloomberg Ticker	Reuters RIC	Trading Currency		
Xetra	XD3E GY	XD3E.DE	EUR		
BX Berne eXchange	XDIE BW	XDIE.BN	CHF		
Stuttgart Stock Exchange	XD3E GS	XD3E.SG	EUR		
London Stock Exchange	XD3E LN	XD3E.L	GBp		
Italian Stock Exchange	XD3E IM	XD3E.MI	EUR		

Cumulative performance figures

	1 Month	3 Months	6 Months	1 Year	3 Years	Annualised Volatility
Share Class	5.25%	8.99%	13.39%	18.71%	25.73%	21.33%
Index	5.21%	8.95%	13.22%	18.01%	24.00%	21.14%
Tracking Difference	0.04%	0.04%	0.17%	0.70%	1.73%	-
Tracking Error	0.16%	0.10%	0.25%	0.25%	0.22%	-

Calendar year performance figures

	2019	2020	2021	2022	2023	YTD
Share Class	22.07%	-9.33%	19.29%	-10.14%	18.33%	8.99%
Index	21.58%	-9.20%	18.84%	-10.48%	17.63%	8.95%
Tracking Difference	0.50%	-0.13%	0.45%	0.34%	0.70%	0.04%
Tracking Error	0.18%	0.21%	0.17%	0.21%	0.25%	0.10%

Reference Index key features

The Euro Stoxx® Quality Dividend 50 Index aims to reflect the performance of the following market:

- Eurozone blue chip companies listed in EUR in Eurozone countries

- The 50 top quality, high dividend paying stocks with low volatilities from the Euro Stoxx Index

- Weighted by market capitalisation

- Semi-Annual index review, largest component is capped at 4%, max 15 stocks per ICB industry

Additional information on the index, selection and weighting methodology is available at www.stoxx.com

Key Risks

- -The value of your investment may go down as well as up and past performance does not predict future returns. Investor capital may be at risk up to a total loss.
- The value of an investment in shares will depend on a number of factors including, but not limited to, market and economic conditions, sector, geographical region and political events.
- The Fund is exposed to market movements in a single country or region which may be adversely affected by political or economic developments, government action or natural events that do not affect a fund investing in broader markets.
- The Fund follows a rules-based strategy which will deviate from the overall market or parent index. Your investment is likely to be less diversified and there is no guarantee that the index's 'rules-based' strategy will be achieved.



Source: DWS Index Provider

*Restructuring event(s): 16 March 2018 to date Index: Euro Stoxx® Quality Dividend 50 Index | Performance shown: ETF NAV (EUR) vs index (EUR) 01 June 2007 to 16 March 2018 Index: Euro STOXX® Select Dividend 30 Total Return Net Index | Performance shown: ETF NAV (EUR) vs index (EUR). Index performance, Tracking Error and Tracking Difference calculations were reset on 16 March 2018.

Rolling	performance	figures
---------	-------------	---------

	3/14 - 3/15	3/15 - 3/16	3/16 - 3/17	3/17 - 3/18	3/18 - 3/19	3/19 - 3/20	3/20 - 3/21	3/21 - 3/22	3/22 - 3/23	3/23 - 3/24	Since Iaunch
Share Class	18.38%	-6.32%	20.67%	0.75%	0.16%	-17.56%	32.75%	2.41%	3.42%	18.71%	1.12%
Index	-	-	-	-	0.01%	-17.93%	32.95%	2.04%	2.97%	18.01%	-
Tracking Difference	-	-	-	-	0.15%	0.37%	-0.19%	0.37%	0.45%	0.70%	-
Tracking Error	-	-	-	-	0.13%	0.19%	0.21%	0.17%	0.21%	0.25%	-

Past performance does not predict future returns.

THINK ETF. THINK X.

NWS Xtrackers

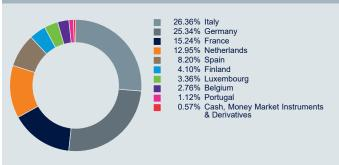
This factsheet is as at 28 March 2024 unless otherwise specified.

Top 10 ETF constituents			
Issuer		ISIN	Weight
STELLANTIS NV ORD		NL00150001Q9	4.61%
DEUTSCHE BANK ORD		DE0005140008	4.61%
INTESA SANPAOLO ORD		IT0000072618	4.59%
MERCEDES-BENZ GROUP N AG		DE0007100000	4.33%
GENERALI ORD	IT0000062072	4.23%	
ING GROEP ORD	NL0011821202	4.02%	
BMW AG	DE0005190003	3.97%	
VOLKSWAGEN PRF		DE0007664039	3.95%
PERNOD-RICARD ORD		FR0000120693	3.48%
ENIORD		IT0003132476	3.34%
ETF Fundamentals			
ETF PE Ratio (Forward)	8.13		
ETF PE Ratio (Trailing)	8.43		
Number of Securities in the Fund	52		

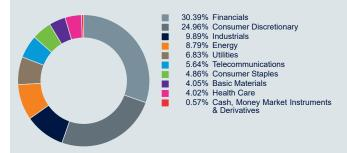
Source: DWS, 28 March 2024

Euro Stoxx Quality Dividend UCITS ETF Source: DWS Figures may not always add up to 100.00% due to rounding

ETF Composition by Countries



ETF Composition by Sectors




Index information	
Index Name	Euro Stoxx® Quality Dividend 50 Index
Index Provider	STOXX Ltd.
Bloomberg Symbol	SXQD50R
Index Type	Total Return Net
Index Base Currency	EUR
Number of Index constituents	50
Index Rebalance Frequency	Semi-annually
Courses laday, Desuides	

Hotline: +41 (44) 227 3747

Webseite: www.etf.dws.com/en-ch/

E-Mail: Xtrackers.Switzerland@dws.com

Source: Index Provide





Further information on Xtrackers

DWS CH AG Xtrackers Prime Tower - Hardstrasse 201 CH-8021 Zürich

Additional Information

A Glossary of Terms is available at Xtrackers.com.

ETF performance is shown on NAV basis, net of fees and index replication costs. ETF performance includes reinvested dividends. Index performance is calculated on a total return basis. On restructuring event dates, index values are re-based to match the index level of the previous index. Volatility is calculated since launch of the share class.

Disclaimer The information included in this document is intended to be advertising of the aforementioned financial services / financial products, according to Art. 68 of the Financial Services Act (FinSA). This document has been prepared without consideration of the investment needs, objectives or financial circumstances of any investor. Before making an investment decision, investors need to consider, with or without the assistance of an investment adviser, whether the investments and strategies described or provided by DWS are appropriate in light of their particular investment needs, objectives and financial circumstances. Information in this document has been obtained or derived from sources the reliable and current. However, accuracy or completeness of the sources cannot be guaranteed. DWS does not give tax or legal advice. Investors should seek advice from their own taxe experts and lawyers, when considering investments and strategies suggested by DWS. Investments with DWS are not guaranteed, DWS does not give tax or legal advice. Investors should seek advice from their own taxes, and by be Federal Deposit Insurance (Corporation ("FDIC") or any other governmental entity, and are not guaranteed, DWS or its affiliates. Investments are subject to various risks, including market fluctuations, regulatory change, counterpartly risk, possible delays in repayment and loss of income and principal invested. The value of investments can fall as well as rise and you may not recover the amount originally invested at any point in time. Furthermore, substantial fluctuations of the value of the investment and brass of income and principal investment, here subject to inform themselves of, and to observe, such restrictions. The present information may not located in any locality, state, country or other jurisdiction, including the United States, where such distribution, publication, availability or use would be contrary to have regulation or which would subject DWS to any registration or located in any locality,

CH-1201 Geneva. Any investment decision in relation to a fund should be based solely on the latest version of the prospectus, the audited annual and, if more recent, un-audited semi-annual reports and the Key Information Document (KID or Basisinformationsbilt ("BIB")), all of which are available in English upon request to DWS Investment S.A., 2, Boulevard Konrad Adenauer, L-1115 Luxembourg or on www.Xtrackers.com. Investors can also request these documents from the registered office of the Swiss Representative a DWS CH AG, Hardstrasse 201, CH-8005 Zurich dws.com/en-ch/ in English and https://eff.dws.com/ide-ch/ in General-the registered office of the Representative. The place of jurisdiction shall be at the registered office of the Representative at Dws investor rights is available at www.etf.dws.com.under 'About US – How to Completion''. Past performance is no guarantee of future results; nothing contained herein shall constitute any representation or warranty as to future performance. © DWS CH AG 2024. Authorised and regulated by the Swiss Financial Market Supervisory Authority.

Index Disclaimer

Euro Stoxx® Quality Dividend 50 Index is a registered trademark of Deutsche Börse AG. This financial instrument is neither sponsored nor promoted, distributed or in any other manner supported by Deutsche Börse AG (the "Licensor"). Neither the publication of the Index by the Licensor nor the granting of a license regarding the Index as well as the Index Trademark for the utilization in connection with the financial instrument or other securities or financial products, which derived from the Index, represents a recommendation by the Licensor for a capital investment or contains in any manner a warranty or opinion by the Licensor with respect to the attractiveness on an investment in this product.

THINK ETF. THINK X.